



#### Forward-Looking Statements

This Presentation and statements to be made on the earnings conference call (collectively, the "Presentation"), contain forward-looking statements. We intend such forward-looking statements to be covered by the safe harbor provisions for forward-looking statements contained in Section 27A of the Securities Act of 1933, as amended (the "Securities Act"), and Section 21E of the Securities Exchange Act of 1934, as amended (the "Exchange Act"). All statements other than statements of historical facts contained in this Presentation may be forward-looking statements. Statements of operations and financial position, business strategy, plans and objectives of management for future operations, including, among others, statements regarding expected growth, future capital expenditures, and debt service obligations, are forward-looking statements. In some cases, you can identify forward-looking statements by terms, such as "anticipate," "believe," "contemplate," "could," "estimate," "evolve," "expect," "intend," "predict," "seek," "should," "strategy," "target," "will," or "would," or the negative of these terms or other similar expressions. Accordingly, we caution you that any such forward-looking statements are not guarantees of future performance and are subject to risks, assumptions, and uncertainties that are difficult to predict. We have based these forward-looking statements largely on our current expectations and projections about future events and trends that we believe may affect our financial condition, results of operations, business strategy, short term and long-term business operations and objectives, and financial needs. Although we believe that the expectations reflected in these forward-looking statements are reasonable as of the date made, actual results may prove to be materially different from the results expressed or implied by the forward-looking statements. These forward-looking statements are subject to a number of risks, uncertainties, and assumptions, including, but not limited to: risks related to our rapid growth in recent years and limited operating experience; our ability to manage growth effectively; risks related to increases in costs of diamonds, other gemstones and precious metals; lead times, and supply shortages and supply changes; our ability to maintain a low cost of production and distribution; fluctuations in the pricing and supply of diamonds, other gemstones, and precious metals, particularly responsibly sourced natural and lab-grown diamonds and recycled precious metals such as gold, increases in labor costs for manufacturing such as wage rate increases, as well as inflation, and energy prices; our ability to cost-effectively turn existing customers into repeat customers or to acquire new customers; our expansion plans in the U.S.; risks related to an overall decline in the health of the economy and other factors impacting consumer spending, such as recessionary conditions, governmental instability, war or the threat of war, and natural disasters; our history of losses, and our ability to sustain profitability; our ability to compete in the fine jewelry retail industry; our ability to manage our inventory shrinkage; a decline in sales of Create Your Own rings; our ability to maintain and enhance our brand; the effectiveness of our marketing efforts; the impact of environmental, social, and governance matters on our business and reputation; our e-commerce and omnichannel business; our ability to effectively anticipate and respond to changes in consumer preferences and shopping patterns; our ability to predict future performance due to quarterly and annual fluctuations of our results of operations and operating cash flow; our dependence on distributions from Brilliant Earth, LLC to pay our taxes and expenses; our obligations under our Tax Receivable Agreement and our organizational structure; and the factors described in Part I, Item 1A, "Risk Factors" in our Annual Report on Form 10-K for the fiscal year ended December 31, 2022 filed with the Securities and Exchange Commission on March 21, 2023. We qualify all of our forward-looking statements by these cautionary statements. These forward-looking statements speak only as of the date of this Presentation. Except as required by applicable law, we undertake no obligation to update or revise any forward-looking statements contained in this Presentation, whether as a result of any new information, future events or otherwise.

#### Disclosure Regarding Non-GAAP Financial Measures and Key Metrics

This Presentation contains certain financial measures not presented in accordance with US Generally Accepted Accounting Principles ("GAAP"). These non-GAAP financial measures provide users of our financial information with useful information in evaluating our operating performance and exclude certain items from net income that may vary substantially in frequency and magnitude from period to period. Please refer to the section of this presentation entitled "Non-GAAP Metrics and Reconciliations" for a reconciliation of GAAP to non-GAAP financial information. This Presentation also contains certain key business metrics which are used to evaluate our business and growth trends, establish budgets, measure the effectiveness of our sales and marketing efforts, and assess operational efficiencies. We define total orders as the total number of customer orders delivered less total orders returned in a given period (excluding those repair, resize, and other orders which have no revenue). We view total orders as a key indicator of the velocity of our business and an indication of the desirability of our products to our customers. Total orders, together with AOV, is an indicator of the net sales we expect to recognize in a given period. Total orders may fluctuate based on the number of visitors to our website and showrooms, and our ability to convert these visitors to customers. We believe that total orders is a measure that is useful to investors and management in understanding our ongoing operations and in an analysis of ongoing operations and price points, and open additional showrooms.

#### Industry and Market Data

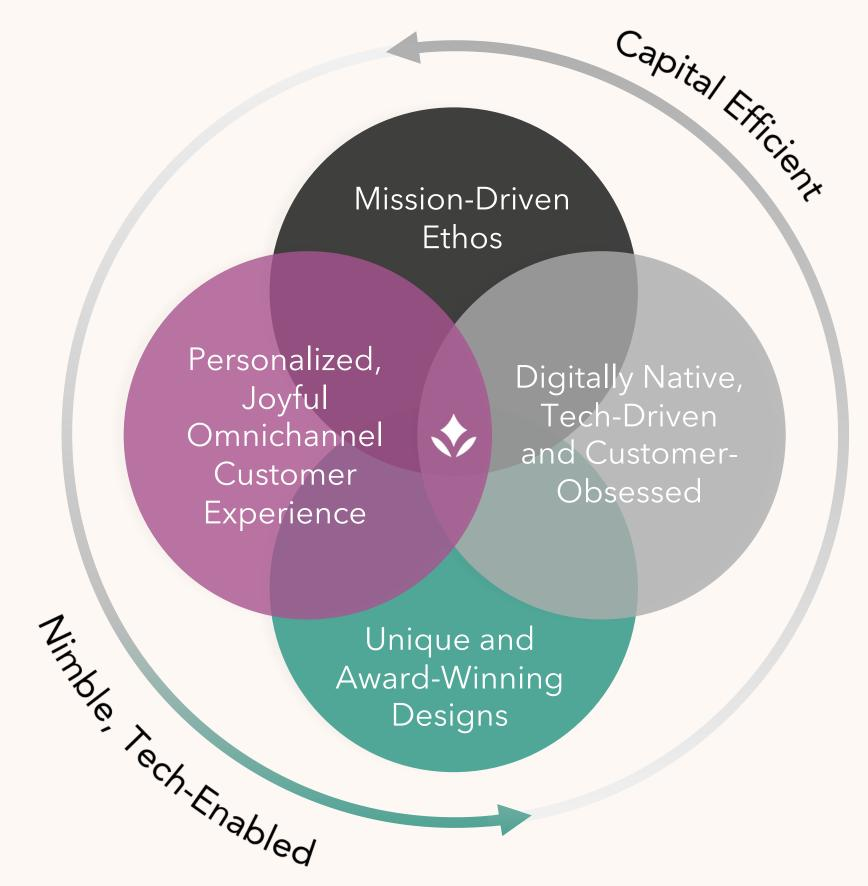
We include in this Presentation statements regarding factors that have impacted our industry. Such statements are statements of belief and are based on industry data and forecasts that we have obtained from internal company surveys, publically available information, industry publications and surveys and third-party studies. Industry publications, surveys and forecasts generally state that the information contained therein has been obtained from sources believed to be reliable, but there can be no assurance as to the accuracy or completeness of such information. Certain market, ranking and industry data included in the Presentation, including the size of certain markets and our size or position and the positions of our competitors within these markets, including our services relative to our competitors, are based on estimates of our management. These estimates have been derived from our management's knowledge and experience in the market in which we operate, as well as information obtained from internal company surveys, industry publications and surveys, third-party studies and other publicly available information related to the market in which we operate. Unless otherwise noted, all of our market share and market position information presented in this Presentation is an approximation based on management's knowledge. In addition, while we believe that the industry information included herein is generally reliable, such information is inherently imprecise. While we are not aware of any misstatements regarding the industry data presented herein, our estimates involve risks and uncertainties and are subject to change based on various factors.


#### **Trademarks**

This Presentation includes our trademarks and trade names which are protected under applicable intellectual property laws and are our property.



# The Next Generation Fine Jeweler for Today's Consumer



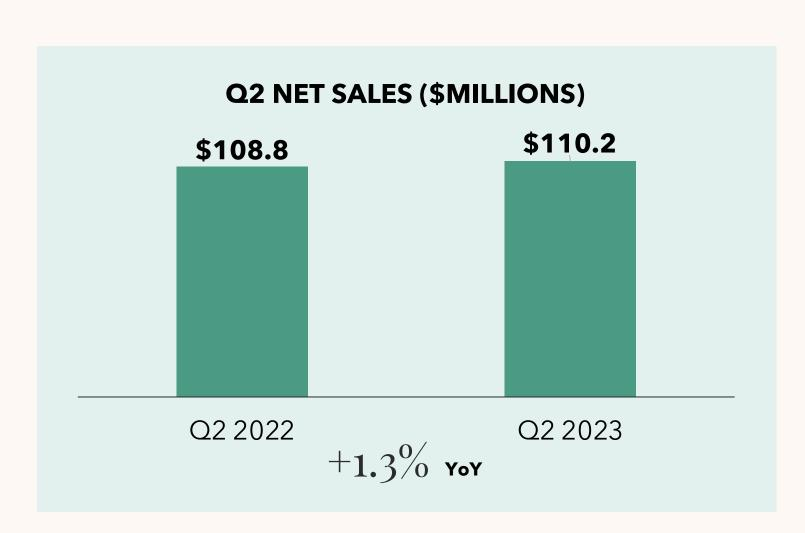


Brilliant Earth is a global leader in fine jewelry.

We are successfully executing our strategy to transform and modernize the jewelry industry.

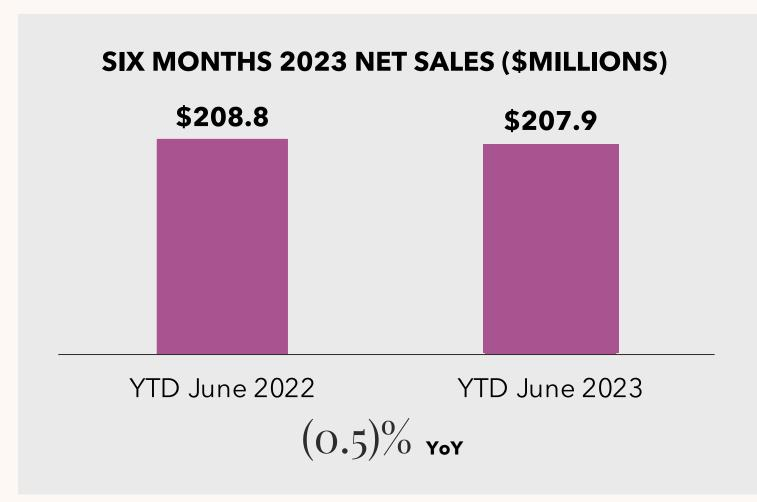


#### Second Quarter & Six Months Fiscal Year 2023 Financial Results

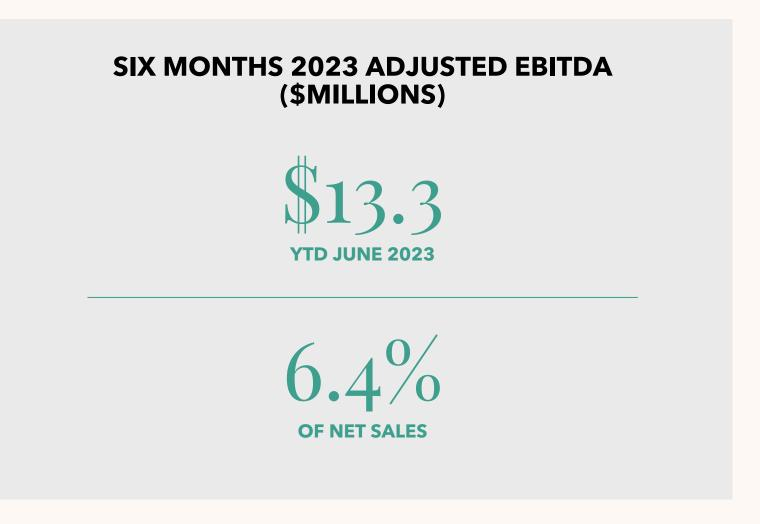
















#### 2023 Priorities

- Continue on our path to become the premier global jewelry brand for today's consumer
- Expand and refine distinctive,
   high-quality product offering
- + Expand and elevate omnichannel experience
- + Invest in technology and systems to enable continued profitable growth












# Growing Brand Reach and Resonance

- Continue to engage with influential brand ambassadors driving engagement
- Record Mother's Day gifting
- Strong word of mouth and social engagement including Dean and Caelynn from The Bachelor sharing their Brilliant Earth engagement ring and Corey Brooks sharing his experience wedding ring shopping with Brilliant Earth











## Beautifully Designed, Trend-Leading, Distinctive, Personalized Products

- + Strong bridal offering with new, trend-leading, and proprietary designs
- + Expanded Signature collections with new rings and fine jewelry delivering strong bookings and productivity
- + Expanded quick ship assortment of bridal rings, providing a convenient option for customers
- + Strength in wedding bands, especially men's wedding rings





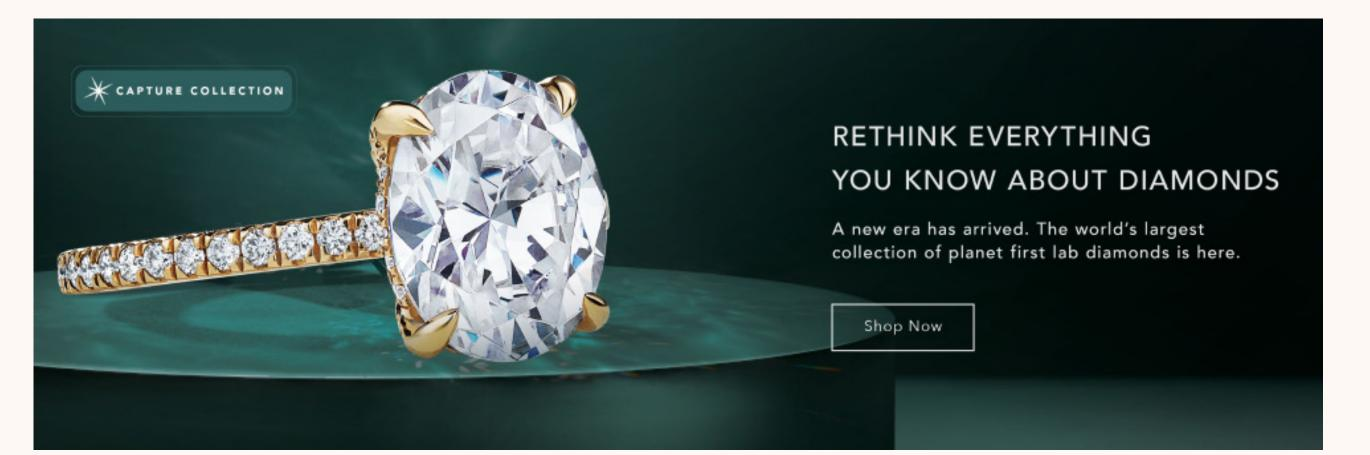







## A New Era Has Arrived: "Planet First" Lab Diamonds

- + Introduced an extensive collection of planet-first lab grown diamonds through two new collections, centered on sustainability and quality
- "Capture Collection" features lab diamonds grown with carbon captured before it is released into the atmosphere
- "100% Renewable Collection" features lab diamonds grown and manufactured with 100% renewable energy
- The launch continues to showcase Brilliant Earth's leadership in innovation and sustainability within the industry and underscores the value of a Brilliant Earth diamond









## Continued Showroom Expansion

- Opened 4 new showrooms in Q2 2023:
   Pasadena, CA, Nashville, TN, Fairfax, VA, and our second location in Chicago, IL
- Expect to finish 2023 with at least35 showroom locations
- + Continue to test and refine showroom concepts and executions, including new formats like upcoming mall-based showrooms





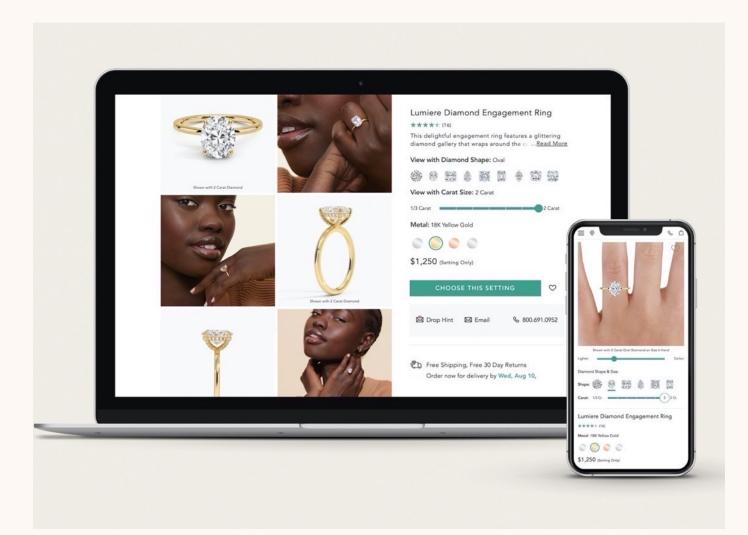







# Power of Omnichannel Model

- + Seamless, frictionless consumer experiences across digitally native and showroom environments
- + Showroom experience and formats that enhance customer engagement
- + Industry-leading features that optimize consumers' experiences online
- Online waitlist to provide convenient appointment booking









Brilliant Earth's Competitive Advantages



1 VAST INDUSTRY THAT IS RIPE FOR DISRUPTION

2 AGILE BUSINESS MODEL THAT CAN SWIFTLY ADAPT

3 ASSET LIGHT MODEL NOT BURDENED BY HOLDING EXCESS INVENTORY

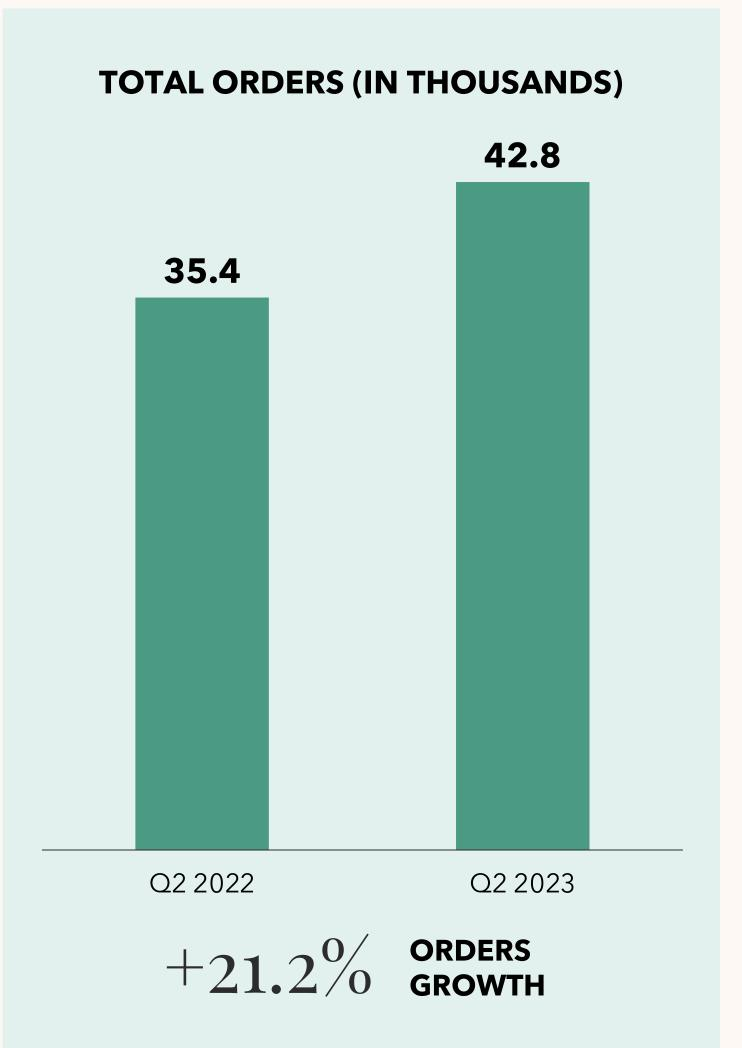
4 OMNICHANNEL MODEL PROVIDES A JOYFUL, SEAMLESS SHOPPING EXPERIENCE

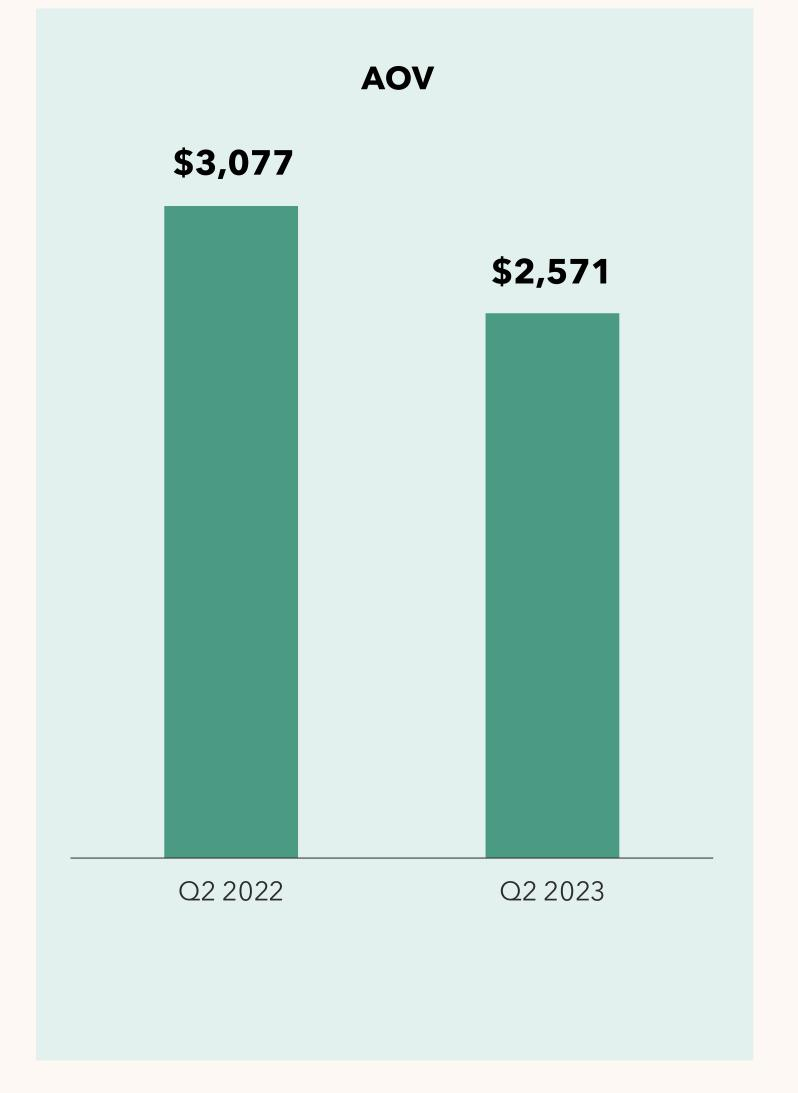
5 OUR VALUES STRONGLY RESONATE WITH OUR CUSTOMERS



### Second Quarter 2023 Financial Results



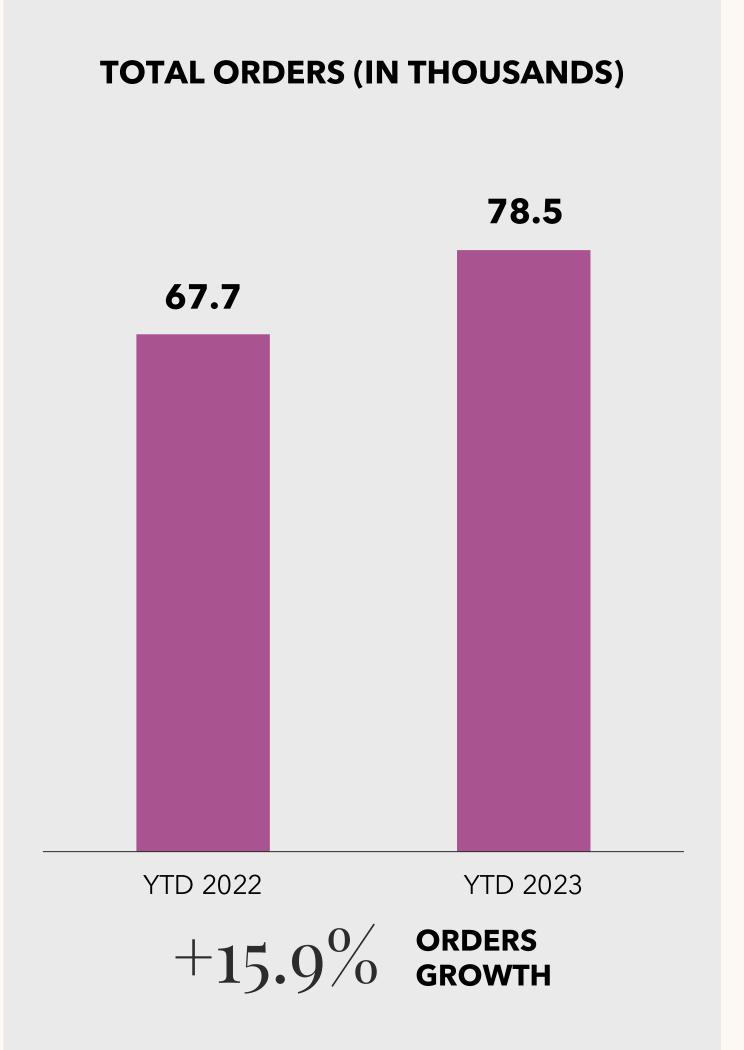


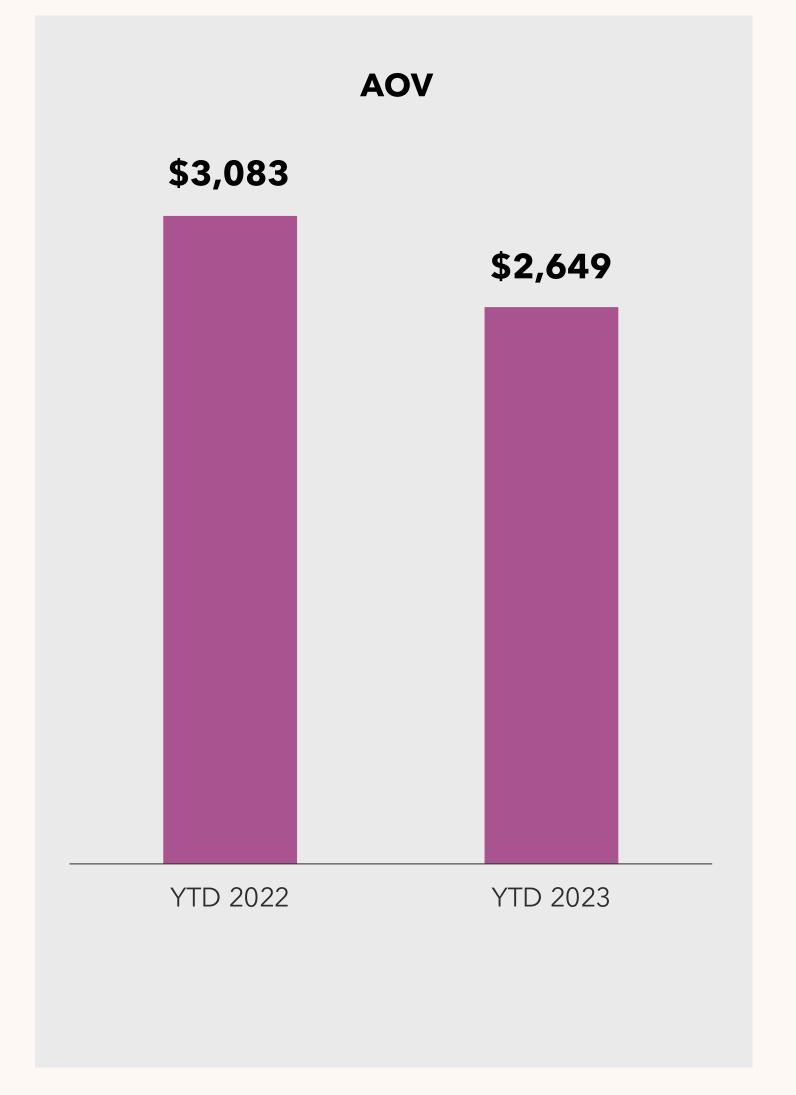




## Six Months 2023 Financial Results










### Long-Term Growth Targets

1 NET SALES GROWTH RATE: HIGH 20s TO LOW 30s %

2 GROSS MARGIN: MID 50s %

3 MARKETING % OF NET SALES: MID TO HIGH TEENS

4 ADJUSTED EBITDA MARGIN: 15-20%+







## Raising Our 2023 Outlook

Fiscal Year

\$460m-\$490m

**NET SALES** 

\$22m-\$35m

ADJUSTED EBITDA





#### GAAP to Non-GAAP Reconciliations

#### ADJUSTED EBITDA AND ADJUSTED EBITDA MARGIN

Three months ended June 30,

Six months ended June 30,

(Unaudited and \$ in 000's)	2023	2022	2023	2022
Net income, as reported	\$1,235	\$3,751	\$795	\$7,120
Interest expense	1,280	1,146	2,486	2,922
Income tax expense	37	113	24	209
Depreciation expense	940	398	1,891	747
Amortization of cloud-based software implementation costs	139	36	263	36
Showroom pre-opening expense	1,671	1,331	3,443	1,806
Equity-based compensation expense	2,627	2,148	4,885	4,252
Loss on extinguishment of debt	_	617	_	617
Other (income) expense, net <sup>1</sup>	(1,192)	49	(2,035)	108
Transaction costs & other expense <sup>2</sup>	1,000	34	1,532	180
Adjusted EBITDA	\$7,737	\$9,623	\$13,284	\$17,997
Net income margin	1.1%	3.4%	0.4%	3.4%
Adjusted EBITDA margin	7.0%	8.8%	6.4%	8.6%

<sup>1.</sup> Other income (expense), net consists primarily of interest and other miscellaneous income, partially offset by expenses such as losses on exchange rates on consumer payments.

<sup>2.</sup> These expenses are those that we did not incur in the normal course of business. These expenses for both the three and six month period ended June 30, 2023 include a \$1 million charitable contribution.

